

RHB DESIGN

RHBDESIGN

7/26 HILLTOP PWY
TALLWOODS VILLAGE
NSW 2430
0491 124 351
rhbdesign@gmail.com

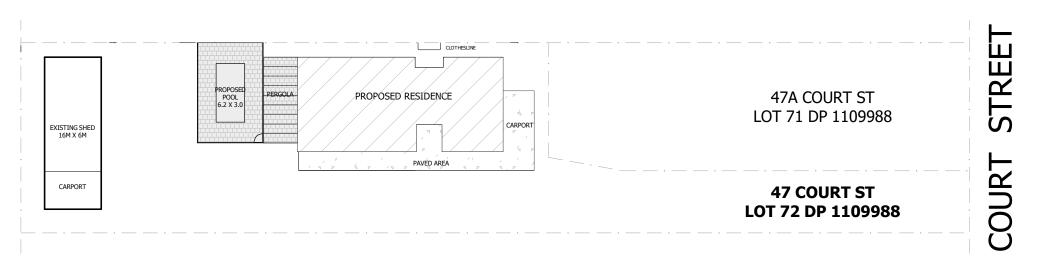
CLIENT
C & N SMITH
PROJECT ADDRESS
LOT 72 DP 1109988
47 COURT STREET
MUDGEE NSW 2850

PROJECT NO. 31. 21

PROJECT RESIDENCE

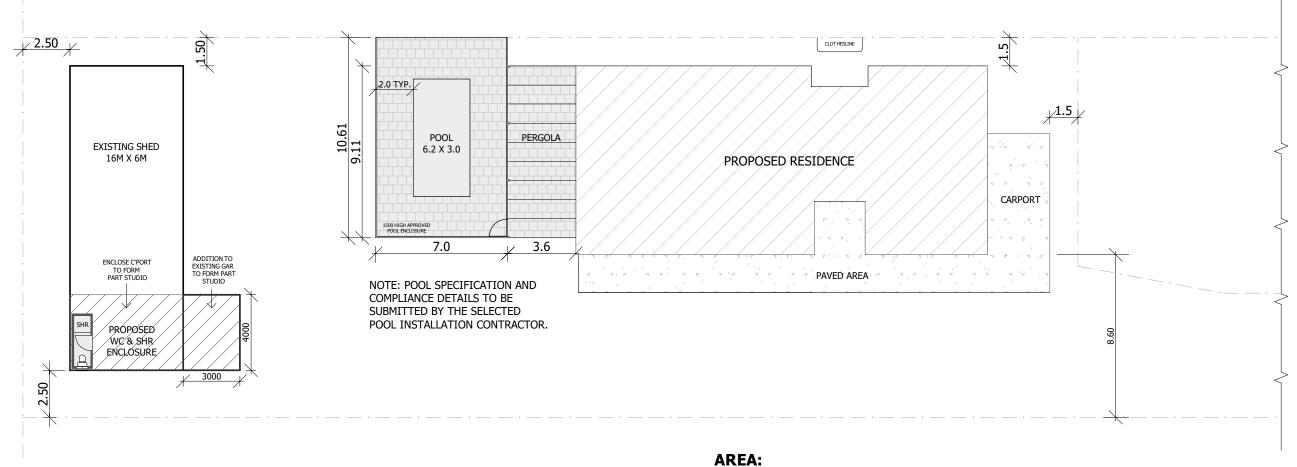
ISSUE
SEP 2021
VERSION
REV. 10
DRAWN BY
RHB

1 OF 6



SITE LAYOUT - 1:400





SITE DETAIL - 1:200

SITE - 1414.5 SQ M. APPROX.

		PROJECT:	SHEET DESCRIPTION:	Date:	Scale:	Sheet:
		SMITH PREMISES	SITE LAYOUT -AMEND 280921	SEP 2021	1 : 100	4 of 6

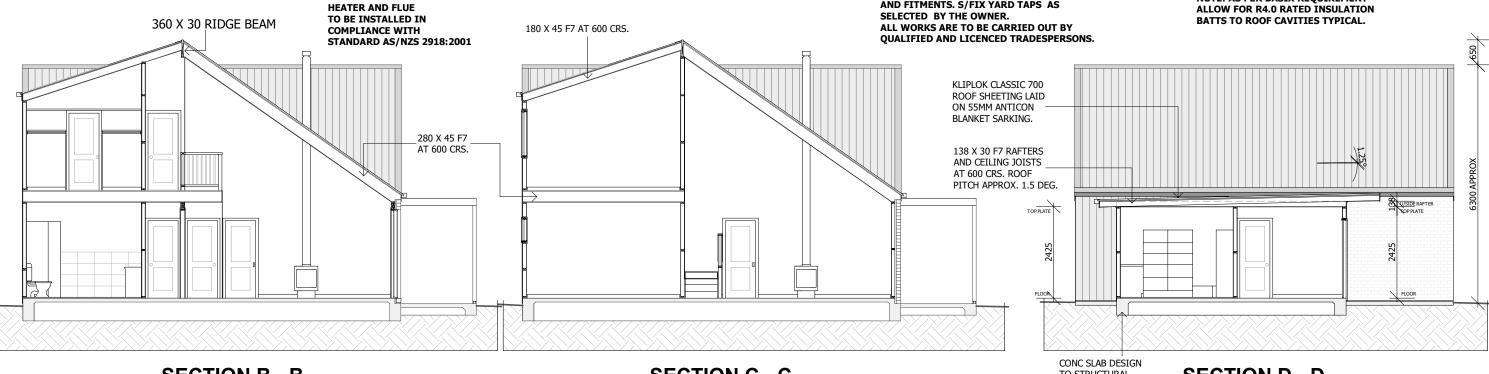
CEILINGS TO BE LINED WITH 10mm PLASTERBOARD SCREW FIXED TO 'RONDO' CEILING BATTEN SYSTEM AT 450 CRS. 20MM. BATTENS TO BE FIXED TO THE UNDERSIDE OF TRUSSES. ALL TO BE FIXED IN STRICT ACCORDANCE WITH MANUFACTURER'S SPECIFICATION.

NOTE: ALL ROOF CLADDING TO BE TRIMDEK PROFILE COLOUR AS SEL. TO BE LAID ON 55MM ANTICON SARKING TYPICAL THROUGHOUT.

NOTE: THE STAIRCASE AND ALL **ELEMENTS INVOLVED IS TO FULLY COMPLY WITH AS 1657.0**

ALL PLUMBING RETICULATION WORKS ARE TO BE CARRIED OUT IN ACCORDANCE WITH RELEVANT AUSTRALIAN CODES AND AS REGULATED AND STIPULATED BY THE MID-WESTERN REGIONAL COUNCIL'S HEALTH AND BUILDING DEPARTMENT. **RETICULATE ALL WATER OUTLETS WITH** APPROPRIATELY SIZED COPPER PIPING AND FITMENTS. S/FIX YARD TAPS AS SELECTED BY THE OWNER. **ALL WORKS ARE TO BE CARRIED OUT BY**

NOTE: AS PER BASIX REQUIREMENT ALLOW FOR R4.0 RATED INSULATION

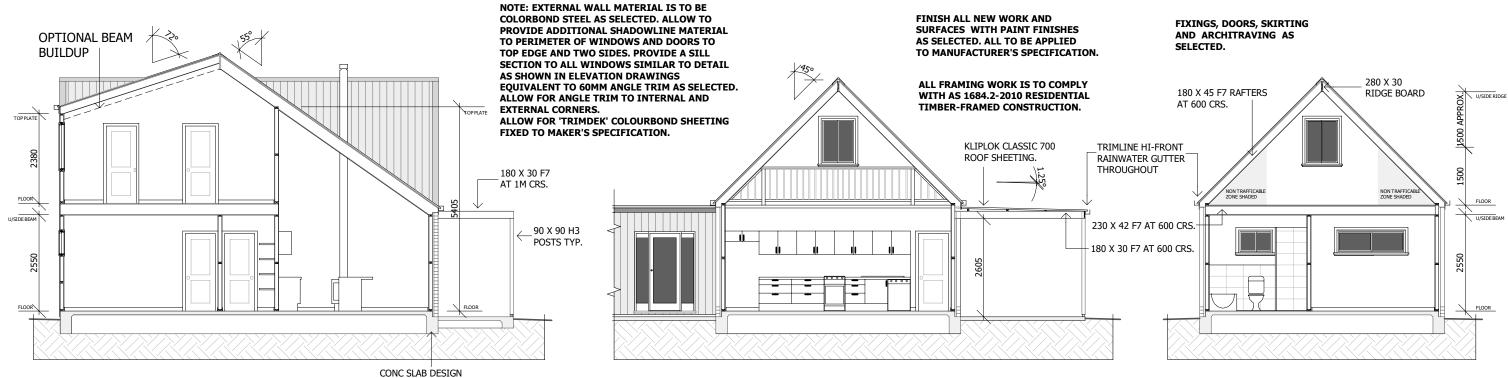


SECTION B - B

SECTION C - C

TO STRUCTURAL ENGINEER'S DETAIL

SECTION D - D



SECTION A - A

ALLOW FOR THE PROVISION OF GPO AND LIGHT SWITCH OUTLETS AND FITMENTS AS DIRECTED BY THE OWNER. COLOUR AND FINISH DETAILS AS SELECTED. ALL WORK IS TO COMPLY WITH THE RULES AND REGULATIONS OF THE LOCAL **ELECTRICITY SUPPLY AUTHORITY** & THE BUILDING CODE OF AUSTRALIA. ALL WORKS ARE TO BE CARRIED OUT BY **OUALIFIED AND LICENCED TRADESPERSONS.**

NOTE: ALL WORK IS TO COMPLY WITH THE BUILDING CODE OF AUST. (BCA) AND RELEVANT AUST. STANDARDS. ALL WORK IS TO COMPLY WITH THE **DIRECTION OF THE MID-WESTERN REGIONAL COUNCIL'S BUILDING SERVICES DEPARTMENT AND OTHER RELEVANT AUTHORITIES.**

TO STRUCTURAL

ENGINEER'S DETAIL.

SECTION F - F

NOTE: ALL PROPOSED WORK IS TO BE CHECK MEASURED ON SITE PRIOR TO CONSTRUCTION. REPORT ANY ERRORS OR OMISSIONS TO THE DESIGNER FOR RECTIFICATION. THE DRAWINGS ARE AN ACCURATE GUIDE OF THE WORKS TO BE EXECUTED. USE DIMENSION FIGURES SHOWN AND DO NOT SCALE OFF DRAWINGS. **SECTION E - E**



