# 9.4 Monthly Statement of Investments as at 30 September 2021

### REPORT BY THE FINANCIAL PLANNING COORDINATOR

TO 13 OCTOBER 2021 ORDINARY MEETING GOV400088, FIN300053

#### RECOMMENDATION

### **That Council:**

- 1. receive the report by the Financial Planning Coordinator on the Monthly Statement of Investments as at 30 September 2021; and
- 2. note the certification of the Responsible Accounting Officer.

# **Executive summary**

The purpose of this report is to certify that Council's investments have been made in accordance with legal and policy requirements, provide information on the detail of investments and raise other matters relevant to Council's investment portfolio as required.

# Disclosure of Interest

Nil

# **Detailed report**

The attachment to this report provides information on the performance of the portfolio and provides a register of all investments held as at 30 September 2021.

It is noted that at the time of publishing the 30 September report the TCorp managed fund balances were not finalised. These balances may be subject to change.

# Community Plan implications

Theme	Good Governance
Goal	An effective and efficient organisation
Strategy	Prudently manage risks association with all Council activities

# Strategic implications

# **Council Strategies**

Not applicable.

# **Council Policies**

Council's Investments Policy requires a written report each month setting out the entire investment portfolio.

#### Legislation

As per Clause 212 of the Local Government (General) Regulation 2005 the Responsible Accounting Officer certifies that:

- a) this report sets out details of all money that the Council has invested under Section 625 of the Act, and
- b) all investments have been made in accordance with the Act and the regulations.

Financial implications

Not applicable.

**Associated Risks** 

Not applicable.

AMANDA COVER
FINANCIAL PLANNING COORDINATOR

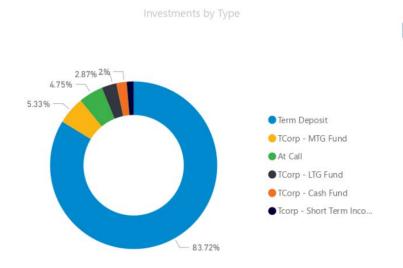
LEONIE JOHNSON CHIEF FINANCIAL OFFICER

23 September 2021

Attachments: 1. Investment Report 30 September 2021.

**APPROVED FOR SUBMISSION:** 

BRAD CAM GENERAL MANAGER

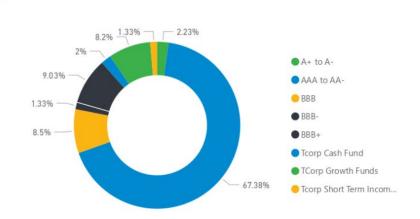


# Mid-Western Regional Council Cash and Investments as at 30 September 2021

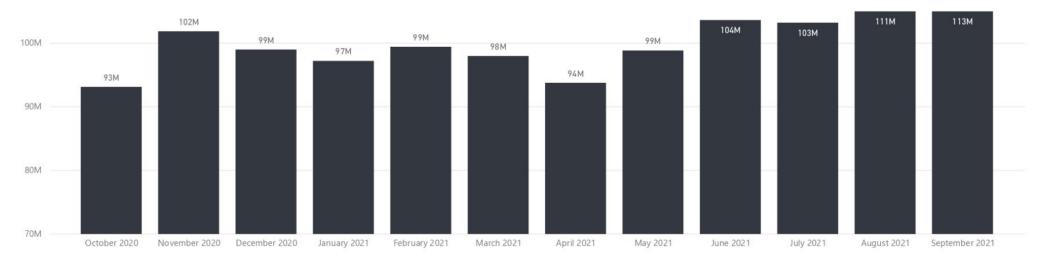
Total Investment Portfolio (

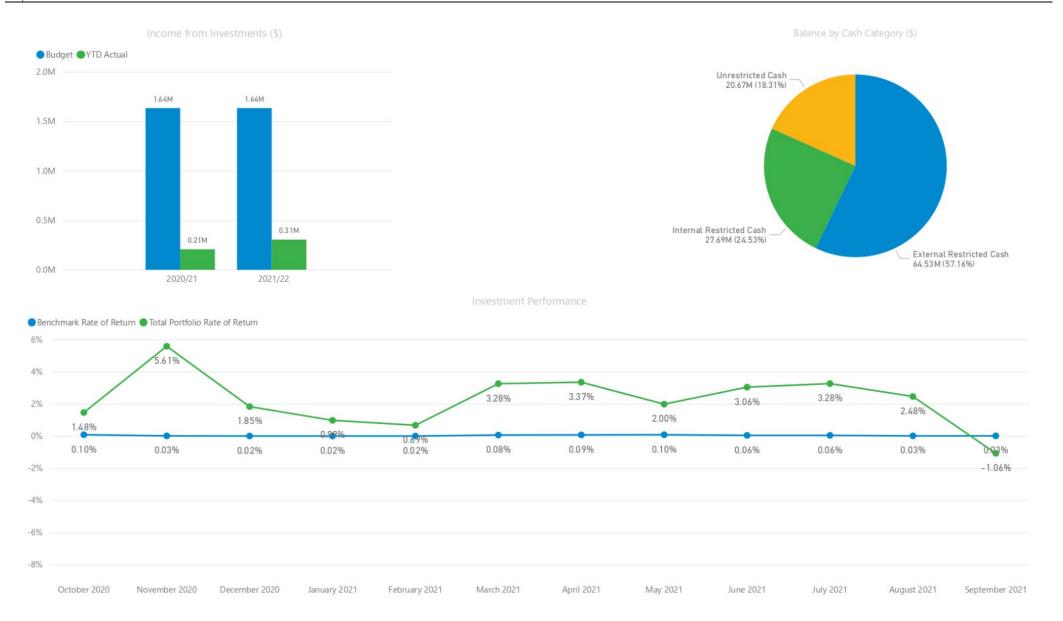
112.90M





### Portfolio Balance at End of Month (\$





## At Call Fund and Managed Funds

Institution	Yield	Term to Maturity		Principal	Amount
NAB	0.50%		0	\$	5,365,374
TCorp - Cash Fund	0.50%		1	\$	2,258,969
TCorp - Long Term Growth Fund	0.50%		5	\$	3,238,257
TCorp - Medium Term Growth Fund	0.50%		5	\$	6,018,135
Tcorp - Short Term Income Fund	0.50%		5	\$	1,501,580
Total				\$	18,382,315

## **Current Term Deposits**

Current Term Deposits				
Institution		Term to Maturity	Principal	
AMP	0.75%	69		2,000,000
AMP	0.75%	125	\$	1,500,000
Bank Of Queensland	1.65%	41	\$	2,500,000
Bank Of Queensland	1.60%	139	\$	1,500,000
Bank Of Queensland	1.45%	153	\$	1,000,000
Bank Of Queensland	0.90%	363	\$	1,500,000
Bank Of Queensland	0.50%	300		2,200,000
Bank Of Queensland	0.50%	405	\$	1,500,000
CBA	0.70%	13		1,500,000
CBA	0.68%	55	\$	1,800,000
CBA	0.55%	20		, ,
				1,200,000
CBA	0.53%	111	\$	2,000,000
CBA	0.53%	125	\$	2,000,000
CBA	0.53%	167	\$	2,000,000
CBA	0.44%	209	\$	2,500,000
CBA	0.43%	195		1,500,000
CBA	0.46%	237	\$	1,500,000
CBA	0.42%	251	\$	1,000,000
CBA	0.42%	265	\$	2,000,000
CBA	0.41%	251	\$	1,000,000
CBA	0.46%	307	\$	1,500,000
CBA	0.46%	293	\$	1,700,000
CBA	0.72%	979		2,000,000
CBA	0.72%	335	-	, ,
			\$	1,500,000
CBA	0.50%	391	\$	1,500,000
CBA	0.47%	391	\$	1,000,000
CBA	0.47%	447		1,500,000
CBA	0.85%	1119	\$	2,500,000
CBA	0.48%	475	\$	2,000,000
CBA	0.77%	1077	\$	1,000,000
ING	1.13%	223	\$	1,500,000
Judobank	0.65%	328	\$	1,500,000
Macquarie	1.40%	517	\$	1,014,077
MyState Bank	0.75%	27	\$	2,600,000
MyState Bank	0.52%	279		1,000,000
MyState Bank	0.52%	272	\$	1,500,000
MyState Bank	0.52%	293	\$	1,000,000
NAB	0.87%	321	\$	2,000,000
NAB	0.79%	349	\$	1,500,000
				, ,
NAB	0.70%	377		1,000,000
NAB	0.61%	83	\$	1,500,000
NAB	0.57%	174	\$	2,000,000
NAB	0.48%	181	\$	2,500,000
NAB	0.57%	517	\$	1,700,000
NAB	0.65%	636	\$	2,000,000
NAB	0.51%	448	\$	1,800,000
NAB	0.45%	419	\$	1,500,000
NAB	0.45%	433	\$	2.000.000
NAB	0.80%	1063		1,500,000
NAB	0.64%	755	\$	3,000,000
NAB	0.45%	461		1,500,000
NAB	0.70%	727	\$	
				2,500,000
St George	0.60%	97		1,500,000
St George	0.60%	111	\$	1,500,000
Westpac	0.85%	309		2,000,000
Westpac	0.62%	69	-	1,500,000
Total			\$	94,514,077

### Investment Portfolio Summary

			Cumulative	Cumulative	Policy
Term to Maturity	Amount	Actual	Actual	Minimum	Compliance
Less than 3 months	\$ 32,982,3	315 29%	29%	20%	OK
Between 3 months and 1 ye	\$ 47,400,0	000 42%	71%	40%	OK
Between 1 year and 2 years	\$ 22,514,0	)77 20%	91%	50%	OK
Between 2 years and 4 year	\$ 10,000,0	000 9%	100%	85%	OK
More than 5 years	\$ -	- 0%	100%	0%	OK
Total	\$ 112,896,3	92			

		5.11	Policy		
Long Term Rating	Institution	Policy Limit	Compliance	% of Portfolio	Amount
AA-	CBA	40%	<u> </u>	32%	\$ 36,200,000
An-	NAB	40%		30%	\$ 33,365,374
	St George	40%		3%	, ,
	Westpac	40%		3%	
A+	Macquarie	20%		1%	. , ,
A	ING	20%		1%	. , ,
	Bank Of	2010			,===,===
BBB+	Queensland	10%	OK	9%	\$ 10,200,000
BBB	AMP	5%	OK	3%	\$ 3,500,000
	MyState Bank	5%	Over Limit	5%	\$ 6,100,000
	TCorp - Cash				
Tcorp Cash Fund	Fund	30%	OK	2%	\$ 2,258,969
	TCorp - Long				
	Term Growth				
TCorp Growth Funds	Fund	15%	OK	3%	\$ 3,238,257
	TCorp -				
	Medium Term				
	Growth Fund	15%	OK	5%	\$ 6,018,135
	Tcorp - Short				
	Term Income	4	014		A 4504500
Tcorp Short Term Income		15%		1%	. , ,
BBB-	Judobank	5%	OK	1%	<del>. , ,   ,                               </del>
Grand Total				100%	\$112,896,392

		Policy Complianc			
	Credit Policy	e (SP	% of		
Long Term Rating Group	Limit	Group)	Portfolio	Ar	nount
AAA to AA-	100%	OK	67%	\$	76,065,374
A+ to A-	50%	OK	2%	\$	2,514,077
BBB+	20%	OK	9%	\$	10,200,000
BBB	10%	OK	9%	\$	9,600,000
Tcorp Cash Fund	30%	OK	2%	\$	2,258,969
TCorp Growth Funds	15%	OK	8%	\$	9,256,392
<b>Tcorp Short Term Income</b>	15%	OK	1%	\$	1,501,580
BBB-	5%	OK	1%	\$	1,500,000
Grand Total			100%	\$	112,896,392

## Monthly Investment Portfolio Activity

The below table shows investments activities of At Call Fund and Managed Funds

Bank Accounts	Opening Balance	Redeemed Balance	Re-invested Balance
NAB (At call account)	10,566,449		5,365,374
TCorp - Cash Fund	2,259,089		2,258,969
TCorp - Long Term Growth			
Fund	3,297,645		3,238,257
TCorp - Medium Term			
Growth Fund	6,080,004		6,018,135
Tcorp - Short Term Income			
Fund	1,501,641		1,501,580
Total	23,704,828	-	18,382,315

The below table shows matured term deposits

Institution	Yield		Principal Amount	Total Interest Amount
Westpac	0.80	6 1/09/2021	1,000,000	7,978
Westpac	0.80	% 15/09/2021	1,500,000	12,427
NAB	0.75	% 22/09/2021	2,500,000	19,007
NAB	0.75	% 29/09/2021	1,000,000	7,747
Total			6,000,000	47,159

The below table shows new term deposits

Institution	Yield			Total Interest Amount
CBA	0.85%	23/10/2024	2,500,000	66,836
CBA	0.48%	18/01/2023	2,000,000	13,256
NAB	0.64%	25/10/2023	3,000,000	41,241
Judobank	0.65%	24/08/2022	1,500,000	8,975